

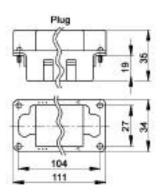
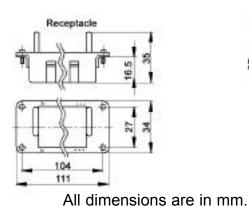
## Restangular Connectors MC Series

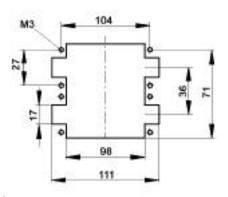
#### 14 MODULE FRAME











By using two sets of 7 module frames, 14 modules can be accommodated.

Plug	Receptacle			
10.3816 (2X)	10.3817 (2X)			

These frames fit in the HBE 48 Series Housings which are on the following pages.

#### **MODULE REMOVAL TOOL**

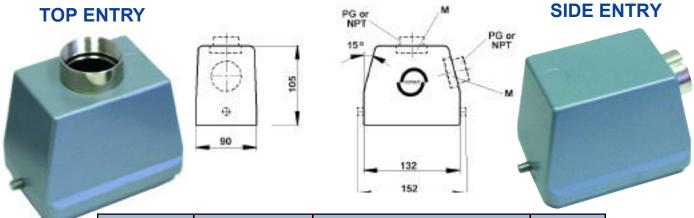


Removal Tool: 11.1712

www.contactelectronics.com 800-221-1451

## Restangular Connectors MC Series

### HBE 48 HOODS WITH SINGLE LEVER BOLTS

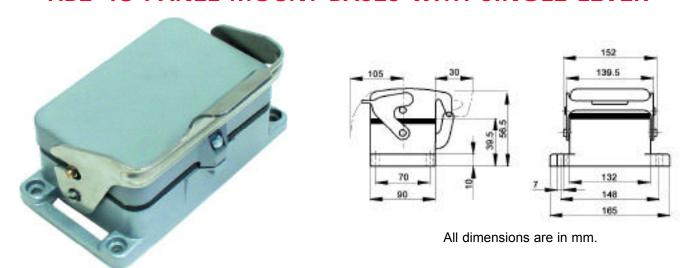


All dimensions are in mm.

Position of	Size of Entry			Standard Grey Coating			Strain Relief	
Cable Entry	PG	NPT	Metric	PG Part #	NPT Part #	Metric Part #	PG NPT M	
Top Entry	29	1"	32	10.1550	10.1550NP	19.1550		
	36	1 1/4"	40	10.1560	10.1560NP	19.1560		
	42	-	50	10.1570	-	19.1570		
Side Entry	29	1"	32	10.1580	10.1580NP	19.1580		
	36	1 1/4"	40	10.1590	10.1590NP	19.1590		
	42	-	50	10.1600	-	19.1600	$\overline{\Delta}$	

Metric hoods do not come with a neck.

### HBE 48 PANEL MOUNT BASES WITH SINGLE LEVER



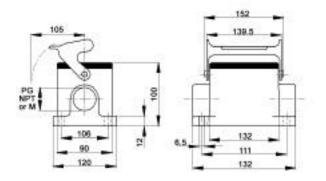
I		With Dust Cover	With Dust Cover with hold down screws		
ı		with hold down screws			
ı	Without Dust Cover	and no dust cover bolts	and dust cover bolts		
ĺ	10.1610	10.1520	10.1525		

www.contactelectronics.com 800-221-1451

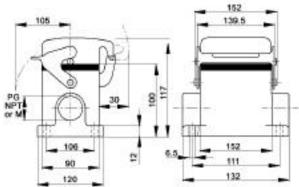
# Restangular Connectors MC Series

### HBE 48 SURFACE MOUNT BASES WITH LEVERS









All dimensions are in mm.

Position of	Size of Entry			Standard Grey Coating			Strain	
Cable Entry	PG	NPT	Metric	PG Part #	NPT Part #	Metric Part #	Relief PG NPT M	
2 Entries	29	1"	32	10.1660	10.1660NP	19.1660		
	36	1 1/4"	40	10.1661	10.1661NP	19.1661		
1 Entry	29	1"	32	10.1650	10.1650NP	19.1650		
	36	1 1/4"	40	10.1651	10.1651NP	19.1651		
2 Entries with	29	1"	32	10.1680	10.1680NP	19.1680		
dust cover	36	1 1/4"	40	10.1681	10.1681NP	19.1681		
1 Entry with	29	1"	32	10.1670	10.1670NP	19.1670		
dust cover	36	1 1/4"	40	10.1671	10.1671NP	19.1671		

www.contactelectronics.com 800-221-1451